# DC Contactor

# ZJW600A DC Contactor

(m)



### USES

This product have one normally open contact, for electric vehicles, telecommunication equipment, engineering machinery, car batteries, electric forklift trucks, trains, ships, electronic control systems such as uninterruptible power supply.

ZJW	<u>600A</u>	<u>-S</u>	<u>-K</u>	<u>-L</u>	<u>- 🗆</u>	<u>/24V</u>
1	2	3	4	5	6	7

- 1 Product type
- 2 Rated current
- 3 Auxiliary switch: None Without auxiliary switch; S With auxiliary switch
- 4 Megnetic holding structure: K Two joint magnetic retention(Single coil, Two joint self-locking); 2K Three joint magnetic retention(Double coil, Three joint self-locking)
- 5 Mounting bracket type: 2L Two Vertical(default), M Horizontal
- 6 Other function codes: I: With suppressor diode, R: With pre-charged resistance ,CO: Continuous , IN:
- 7 Coil rated voltage: 6V,12V,24V,36V,48V,60V,72V,84V,120V,150V,220V etc.

USE OF THE ENVI	RONMENT	ORDER INSTRUCTION		
Contact lead M8 tightening	ightarrow9.0 appropriate	U.N.W.	1406g	
Coil lead-out torque (N.m)	ightarrow0.8 appropriate			
Ambient temperature	<b>-25~+70</b> ℃			
Relative humidity	+20℃ 98%			
Vibration freq. atthe fixed	3G, 1 $\sim$ 50Hz amplitude 0.5mm			
Concussion	(60 $\sim$ 100) time/minute $\sim$			
Altitude	2000m			
Installation direction	Random	Mounting bracket type	2L Two Vertical(default), M	
International protection	IP40 (According IEC60947)		Horizontal	

## ORDER FORM DESCRIPTION

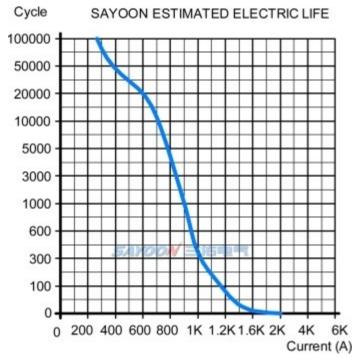
When ordering, please state the following: name, full model, control coil voltage specification, installation frame type, whether with auxiliary contact, order quantity. For example: DC Contactor CZW600A/24V 100pcs, indicating the load rated current 600A, without auxiliary contact, default mounting bracket, coil control voltage 24V purchase 100pcs. Special voltage specification products, such as user needs can be special order.

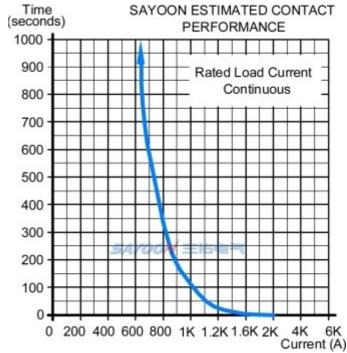
### **TECHNICAL PARAMETERS**

(Version 1.64)

SAYOON Product Type	ZJW600A		
Contact form	1 NO		
Coil Rated voltage (DC V)	6V,12V,24V,36V,48V,60V,72V,84V,120V,150V,220V etc.		
Contact voltage (DC V)	≤60V		
Rated load current of contact 48V circuit (DC-1)	600A		
Typical voltage drop across contacts per 100A	≤80mV		
The cooling pull-in voltage at (20±5) $^{\circ}\!\!\!\!^{\circ}$ (V)	≤70%		
The cooling drop-out voltage at (20±5) $^\circ\!\!\mathbb{C}$ (V)	≤35%, ≥5%		
Working voltage range of $40^{\circ}$ C coil	0.8-1.2Us		
Drop-out time (n/o contacts to open)	50ms		
Pull-in time (n/o contacts to close)	50ms		
Maximum bounce time for contact connection	10ms		
Maximum bounce time for contact disconnection	3ms		
Insulation resistance	20ΜΩ		
Electric strength to resist	50Hz/60Hz 1000VAC 1minute		
Typical fault currents which can be ruptured	1800A/5ms at 48V DC		
Coil power (W)	20-45		
Temperature rise of coil (K)	≤60		
Temperature rise on outgoing terminal (K)	≤65		
Electrical life	10,000 times		
Mechanical life	300,000 times		
Work specification	Continuous (default) or Intermittent		

## LOAD CHARACTERISTIC CURVE



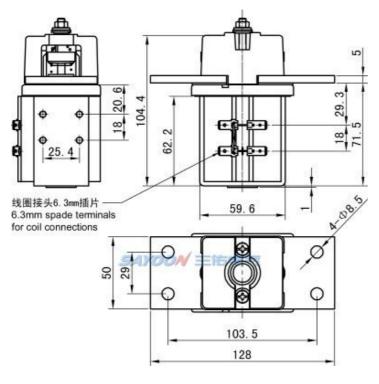


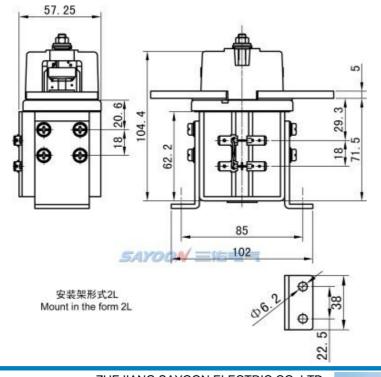
# OTHER TECHNICAL PARAMETERS

Contact material	Ag alloy	
Load terminal type	2-M8 Screw	
Coil terminal type	6.3mm spade terminals	
Auxiliary contact rated load (optional)	2A/48VDC, 5A/24VDC	
Testing organization certification	CE,FCC	

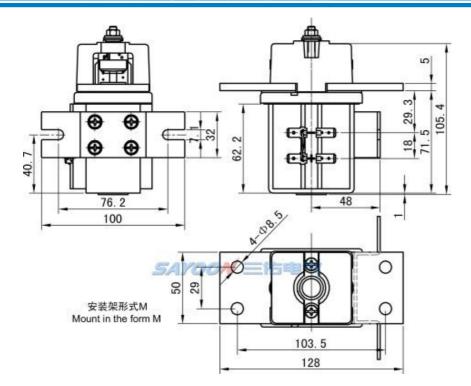
Note:As regarding to the different using environments of customers which requires different focus of the functions, and in order to improve the comprehensive properties of our products, sayoon may adjust the coil parameters, temperature rise and so on. The above parameters are for reference only, For details, please refer to the guidelines for selection and use of the SAYOON DC contactor.

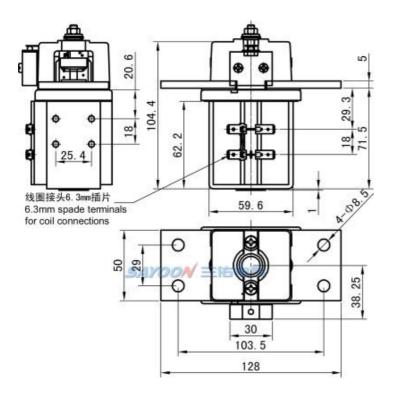
### INSTALLATION DIAGRAM

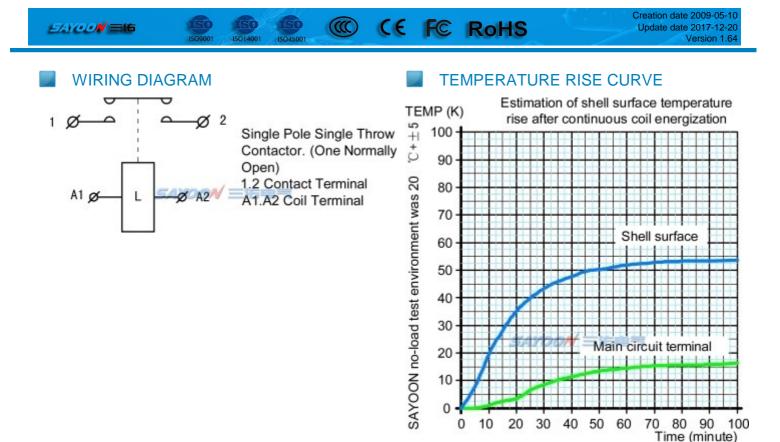




Creation date 2009-05-10 Update date 2017-12-20 Version 1.64







#### FEATURES

Suitable for electric forklift, battery cars, tractors, excavators, brick machine, cleaning vehicles, automotive air-conditioning, communication power supply, uninterruptible power supply, power supply switches such as electroplating electronic control system control circuit, has the advantages of small volume, large load capacity, long service life, easy maintenance and other characteristics, welcomed by users. The products in accordance with the standard of the JB2286-78, JB3974-85, YD / 585-92, YD / T512-92 requirements; the plant and related test unit test, meet the standard requirements, the user use for many years, the maximum to meet user needs, quality and reliable.

#### 3D NUMERICAL AND MODELING INTERACTIVE DISPLAY

ZJW600A-2L: <u>http://www.sayoon.com/en/v3d/p.html?type=czw600a-2l</u>

ZJW600A-M: http://www.sayoon.com/en/v3d/p.html?type=czw600a-m